

XL8005

Features

- Wide 24V to 100V Input Voltage Range
- 0.2V current sense voltage reference
- Directly drive 3~8 series 1W LED
- Excellent line and load regulation
- High efficiency up to 96%
- Minimum Drop Out 6V
- Internal optimize power HV-MOSFET
- Built in thermal shutdown function
- Built in UVLO function
- Built in current limiting function
- Built in LED open & short protection
- Built in soft-start circuit
- Available in SOP8 package

Applications

- EBIKE LED Lighting
- LED Lighting & LED LAMP
- General purpose lighting

General Description

The XL8005 is a monolithic high voltage switching regulator with PFM that is specifically designed to operate from a 24V~100V DC supply.

The XL8005 is a high efficiency LED driver switching regulator. The LED string is driven at DC constant current rather than constant voltage, thus providing constant current output and enhanced reliability.



Figure 1. Package Type of XL8005



XL8005

Pin Configurations




Figure 2. Pin Configuration of XL8005 (Top View)

Table 1 Pin Description

Pin Number	Pin Name	Description			
1	NC	No Connected.			
2	VDD	The chip supply voltage Pin.			
3	CSP	Current Sense Positive Terminal Pin.			
4	SW	Output Switching Pin			
5, 6	VIN Input high voltage Pin. (Operation voltage 24V~ 100V)				
7,8	CSN	Current Sense Negative Terminal Pin.			



XL8005

Function Block

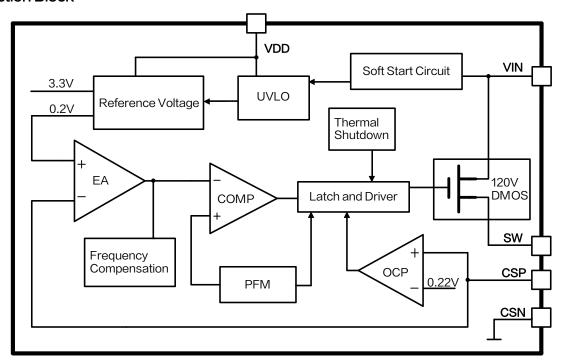
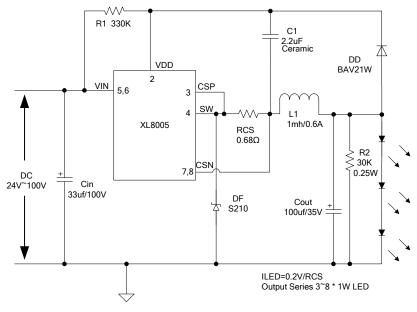


Figure 3. Function Block Diagram of XL8005

Typical application circuit



- [1] Input DC 24V~100V.
 [2] Output Constant Current Drive Series 3~8 * 1W LED.
 [3] Support Output LED Open & Short Protection.

Figure 4. XL8005 Typical Application (3W~8W LED lamp)



Ordering Information

Order Information	Marking ID	Package Type	Packing Type
XL8005E1	XL8005E1	SOP8	2500 Units on Tape & Reel

XLSEMI Pb-free products, as designated with "E1" suffix in the par number, are RoHS compliant.

Absolute Maximum Ratings (Note1)

Parameter	Symbol	Value	Unit	
Input Voltage	Vin	-0.3 to 120	V	
Power Dissipation	P _D	Internally limited	mW	
Thermal Resistance (SOP8)	D	100	°C/W	
(Junction to Ambient, No Heatsink, Free Air)	R_{JA}	100		
Operating Junction Temperature	TJ	-40 to 125	°C	
Storage Temperature	T _{STG}	-65 to 150	°C	
Lead Temperature (Soldering, 10 sec)	T _{LEAD}	260	°C	
ESD (HBM)		3000	V	

Note1: Stresses greater than those listed under Maximum Ratings may cause permanent damage to the device. This is a stress rating only and functional operation of the device at these or any other conditions above those indicated in the operation is not implied. Exposure to absolute maximum rating conditions for extended periods may affect reliability.



XL8005

XL8005 Electrical Characteristics

T_a = 25°C;unless otherwise specified. Reference test circuit figure4

Symbol	Parameter	Test Condition	Min.	Тур.	Max.	Unit
VCSP	CSP	VIN = 24V to 100V,	190	200	210	mV
VUSP	Voltage	lled=0.3A, Pout=8W	190	200	210	IIIV
η	Efficiency	VIN=48V, Iled=0.3A, Pout=8W	_	94.8	_	%
η	Efficiency	VIN=60V, Iled=0.3A, Pout=8W	_	94.0	_	%
η	Efficiency	VIN=72V, Iled=0.3A, Pout=8W	_	92.8	_	%
η	Efficiency	VIN=84V, Iled=0.3A, Pout=8W	_	92.3	_	%

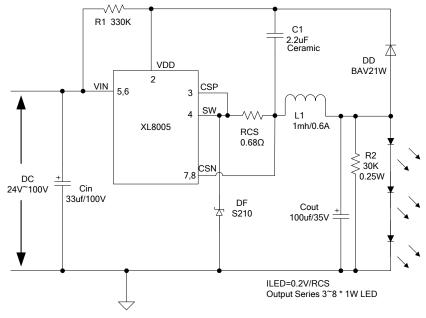
Electrical Characteristics (DC Parameters)

Parameters	Symbol	Test Condition	Min.	Тур.	Max.	Unit
Input operation voltage	VIN		24		100	V
Switching Frequency	Fosc	Figure4 (8*1W) VIN=48V	47.4	59.3	71.1	KHz
Switching Frequency	Fosc	Figure4 (8*1W) VIN=60V	56.2	70.3	84.3	KHz
Switching Frequency	Fosc	Figure4 (8*1W) VIN=72V	61.2	76.5	91.8	KHz
Switching Frequency	Fosc	Figure4 (8*1W) VIN=84V	64.1	80.2	96.2	KHz
DMOS Drain-Source Breakdown Voltage	V _{BRDS}	V _{GS} =0V, I _{DS} =250uA	120			V
DMOS Drain-Source on resistor	R _{DSON}	I _{DS} =0.5A, V _{GS} =10V		0.1	0.15	Ohm
Thermal Shutdown	OTP	Tj		165		°C
Thermal Shutdown Window				25		°C



XL8005

Typical application circuit (3W~8W)



- [1] Input DC 24V~100V.
- [2] Output Constant Current Drive Series 3⁸ * 1W LED.
 [3] Support Output LED Open & Short Protection.

Figure 5. XL8005 Typical Application (3W~8W LED lamp)

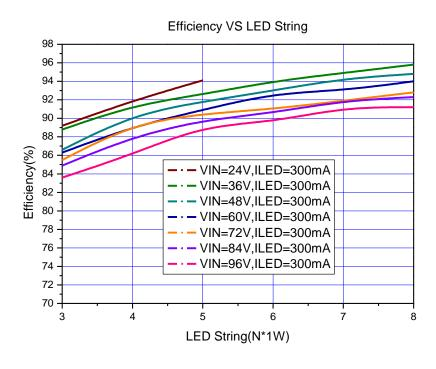
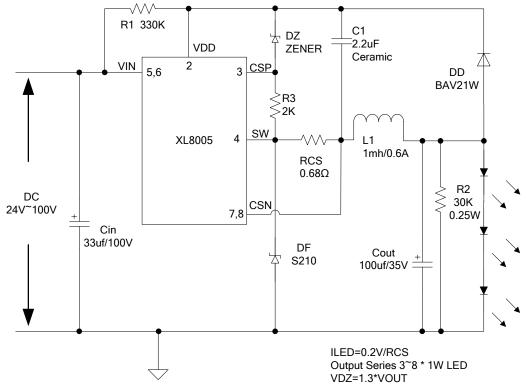


Figure 6. XL8005 System Application & efficiency curve



XL8005

Typical application circuit (LED Open Protection)



- [1] Input DC 24V~100V.
- [2] Output Constant Current Drive Series 3~8 * 1W LED.
- [3] Support Output LED Open & Short Protection.

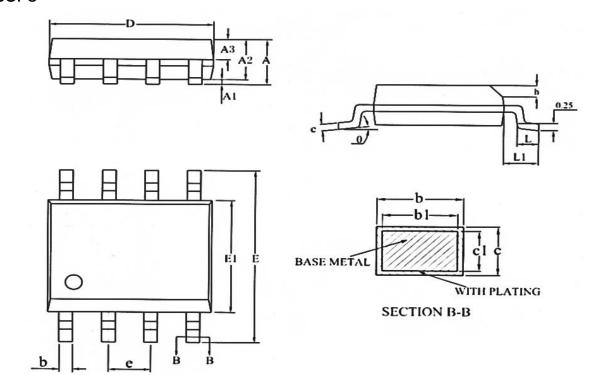
Figure 7. XL 8005 System Application (LED Open Protection)



XL8005

Package Information

SOP8



Symbol	Dimensions In Millimeters			Dimensions In Inches			
	Min.	Nom.	Max.	Min.	Nom.	Max.	
А	1.35	1.55	1.75	0.053	0.061	0.069	
A1	0.05	_	0.25	0.002	_	0.010	
A2	1.25	1.40	1.65	0.049	0.055	0.065	
A3	0.50	0.60	0.70	0.019	0.024	0.028	
b	0.30	-	0.51	0.012	_	0.020	
b1	0.29	0.41	0.48	0.011	0.016	0.018	
С	0.17	_	0.25	0.007	_	0.010	
c1	0.17	0.20	0.23	0.007	0.008	0.009	
D	4.70	4.90	5.10	0.185	0.193	0.200	
E	5.80	6.00	6.20	0.228	0.236	0.244	
E1	3.80	3.90	4.00	0.150	0.154	0.157	
е	1.14	1.27	1.40	0.045	0.050	0.055	
h	0.25	1	0.50	0.010	-	0.020	
Ĺ	0.45	-	0.80	0.017	_	0.031	
L1	0.82	1.03	1.23	0.032	0.040	0.048	
θ	0	_	8°	0	_	8°	



XL8005

Important Notice

XLSEMI reserve the right to make modifications, enhancements, improvements, corrections or other changes without notice at any time. XLSEMI does not assume any liability arising out of the application or use of any product described herein; neither does it convey any license under its patent rights, nor the rights of others. XLSEMI assumes no liability for applications assistance or the design of Buyers' products. Buyers are responsible for their products and applications using XLSEMI components. To minimize the risks associated with Buyers' products and applications, Buyers should provide adequate design and operating safeguards. XLSEMI warrants performance of its products to the specifications applicable at the time of sale, in accordance with the warranty in XLSEMI's terms and conditions of sale of semiconductor products. Testing and other quality control techniques are used to the extent XLSEMI deems necessary to support this warranty. Except where mandated by applicable law, testing of all parameters of each component is not necessarily performed.

For the latest product information, go to www.xlsemi.com.